TEIGN VIEW

KINGSTEIGNTON

A SUPERB COLLECTION OF 3, 4 & 5 BEDROOM HOMES




Welcome to Teign View

This superb collection of three, four and five bedroom homes lies just over the River Teign valley from Newton Abbot in the town of Kingsteignton. It's a great place to live, work and enjoy life. The latest phase of this development boasts breathtaking views across the River Teign.

Location

Teign View is in a beautiful part of south Devon surrounded by rolling countryside, river views and amazing coastline.

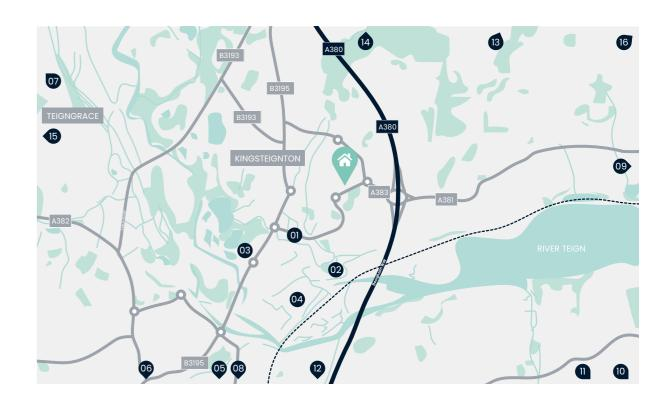
Just 15 miles by car to the city of Exeter, 8 to Torquay, and 2 to Newton Abbot, you can relax and enjoy the peace and charm of the surrounding area yet still be connected to local towns and amenities.











Your nearest transport links



Abbot Station



A380



Airpor

Up to 2 Miles

- 01. Kingsteignton Retail Park
- 02. Hackney Marshes Nature Reserve
- 03. Tesco Superstore
- 04. Newton Abbot Race Course

Up to 5 Miles

- 05. Newton Abbot
- 06. Cinema
- 07. Stover Country Park
- 08. Newton
 Abbot Station

Up to 10 Miles

- 09. Teignmouth Beach
- 10. Torquay
- 11. Babbacombe Model Village
- 12. Paignton Zoo Environmental Park

Up to 25 Miles

- 13. Exeter Airport
- 14. Exeter
- 15. Dartmoor National Park
- 16. Exmouth

Map shown is not to scale. Times, distances and directions are approximate only and are taken from google.co.uk/maps and nationalrail.co.uk.

Connections

Kingsteignton lies between the A38 and A380 south of Exeter just before Newton Abbot.

Road travel is swift and easy through the Devonshire countryside and Exeter can be reached in 24 minutes by car.

Buses visit local towns and villages while Newton Abbot station with its car park is a 6-minute drive. Great Western trains go direct to Torquay in 11 minutes, Exeter in 19 minutes, and Plymouth in 38 minutes.

The nearest airport with national and international flights is Exeter, which is only a 23-minute drive away making it ideal for holiday travel.





Newton Abbot

2.5 miles

Torquay

9.3 miles

Exeter

15 miles




Torquay

Exeter

Plymouth

Times, distances and directions are approximate only and are taken from google.co.uk/maps and nationalrail.co.uk.



Education

Education is varied and well covered from local primaries to secondary, and with the benefit of Exeter close by colleges and a University are easy to get to.

Kingsteignton School is a primary school with a 'good' Ofsted report and can be easily reached a mile away from Teign View. Other alternatives include a Church of England primary, also local.

Teign School on the other side of the road to Kingsteignton School is a secondary academy also easily within reach. Further afield, Exeter colleges and Exeter University boast some of the best education in the country.

Kingsteignton School

A new primary school that moved to its premises in 2019. Children range from reception to Year 3 and enjoy the new surroundings. The school's strengths are reading and mathematics as well as social and cultural development.

Teign School

An 11–18 academy with a mission to encourage students to become proud individuals to leave as successful and confident young adults. Working in partnership with parents and business Teign School integrates well into the community.

Exeter College

A general further education college in Exeter and the first such college in England – currently one of the highest-ranked in the country. Ofsted 'outstanding', their vision is to deliver excellence to realise students' ambitions.

Although the schools listed above are nearby, we cannot guarantee admission.

Moving Schemes

Tilia Homes likes to make sure that you can move into your new dream home, whatever your situation. We can help you overcome almost any obstacle that you face as a new homebuyer.

Whether you are a first-time buyer struggling to take that first step onto the property ladder, or an existing home owner having problems selling your property, the solution could be right here with Tilia Homes.



Benefits of **Buying New**

It's time to stop wasting your time and money fixing all of those hidden problems that often come with buying older properties. Buying new offers many benefits and advantages.



Energy-Efficient



New homes are built to the latest specifications and standards meaning a more energy-efficient home.

You are not buying into a chain. This means a faster, easier buying process without the hassle.



Great Incentives Great



Have Your Say

Benefit from schemes only available when buying a new build, such as our Part Exchange and Smooth Move schemes.

If your potential home is still under construction*. you may have the opportunity to choose your finishes inside your home.



With the latest regulations

and specifications it's unlikely you'll need to worry

about repairs for a while.

New homes also include

a 10-year NHBC warranty

to cover structural defects



It's
Brand New

Be the first to live in the property. Built with high specifications. It's brand new – and all yours!

Part Exchange

If you want to ensure a smooth and easy move to your new home by Tilia Homes, you may wish to consider our Part Exchange scheme.



Smooth Move

We'll do all we can to ensure that your existing home is sold quickly, at the best possible price – and we'll pay the estate agent's fees.

*Available only at specified stages of build.

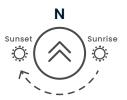
TEIGN VIEW

KINGSTEIGNTON

This superb collection of three, four and five bedroom homes is situated just over the River Teign valley from Newton Abbot in the town of Kingsteignton. It's a great place to live, work and enjoy life.















The Coleridge

A spacious three bedroom home featuring a living room and an open-plan kitchen/dining area with double doors leading out to the garden.

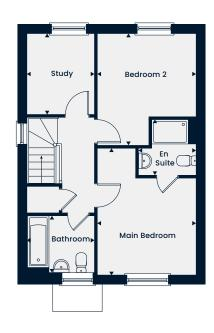
Upstairs, there is the main bedroom with an en suite, two further bedrooms and a family bathroom.



Ground Floor

Kitchen/Dining Area Living Room

5.51m x 3.10m | 18'1" x 10'2" 4.69m x 3.19m | 15'5" x 10'5"



First Floor

 Main Bedroom
 4.14m x 3.22m | 13'7" x 10'7"

 En Suite
 1.87m x 1.83m | 6'1" x 6'0"

 Bedroom 2
 3.65m x 3.22m | 11'11" x 10'7"

 Bedroom 3
 2.63m x 2.19m | 8'7" x 7'2"

 Bathroom
 2.19m x 1.92m | 7'2" x 6'3"











A well-proportioned three bedroom home featuring a spacious kitchen/dining area with double doors leading out to the garden. The ground floor is complete with a generous-sized living room. Upstairs, is the main bedroom featuring an en suite, two further bedrooms and a family bathroom.



Ground Floor

 Kitchen/Dining Area
 5.41m x 3.07m | 17'8" x 10'0"

 Living Room
 5.27m x 3.13m | 17'3" x 10'3"



First Floor

 Main Bedroom
 4.37m x 3.21m | 14'4" x 10'6"

 En Suite
 3.21m x 1.42m | 10'6" x 4'8"

 Bedroom 2
 3.21m x 3.07m | 10'6" x 10'0"

 Bedroom 3
 2.61m x 2.33m | 8'6" x 7'7"

 Bathroom
 2.10m x 1.87m | 6'10" x 6'1"











The Arlington

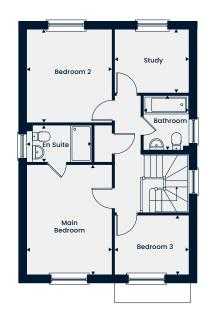
A charming four bedroom home featuring a spacious kitchen/dining/family area and a separate living room on the ground floor.

The first floor comprises the main bedroom with an en suite, three further good-sized bedrooms and a family bathroom.



Ground Floor

Kitchen/Dining/Family Area Living Room 6.08m x 4.60m | 19'11" x 15'1" 5.61m x 3.35m | 18'5" x 11'0"



4.14m x 3.20m 13'7" x 10'6"
2.43m x 1.40m 7'11" x 4'7"
3.50m x 3.20m 11'6" x 10'6"
2.79m x 2.38m 9'1" x 7'9"
2.79m x 2.23m 9'1" x 7'3"
2.06m x 1.70m 6'9" x 5'7"











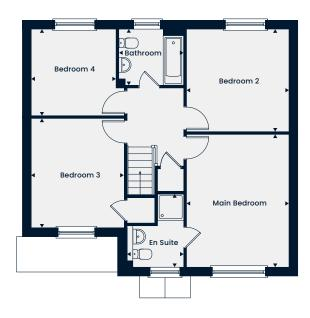
The Buckland is a modern four bedroom home featuring an integral garage. The ground floor comprises a kitchen/dining area, a separate living room and a utility. Upstairs, boasts a main bedroom with an en suite, three further good-sized bedrooms and a family bathroom.



Ground Floor

Kitchen/Dining Area Living Room Utility

5.52m x 3.08m | 18'1" x 10'1" 4.93m x 3.36m | 16'2" x 11'0" 3.17m x 1.56m | 10'4" x 5'1"



First Floor

 Main Bedroom
 4.52m x 3.48m | 14'10" x 11'5"

 En Suite
 2.48m x 1.94m | 8'1" x 6'4"

 Bedroom 2
 3.49m x 3.48m | 11'5" x 11'5"

 Bedroom 3
 3.72m x 3.17m | 12'2" x 10'4"

 Bedroom 4
 2.94m x 2.88m | 9'7" x 9'5"

 Bathroom
 2.22m x 1.90m | 7'3" x 6'3"











A well-proportioned four bedroom home featuring a spacious kitchen/dining/family area, with double doors leading into the garden, a separate living room and utility to the ground floor. Upstairs, the main bedroom with an en suite can be found alongside three further bedrooms and a family bathroom.

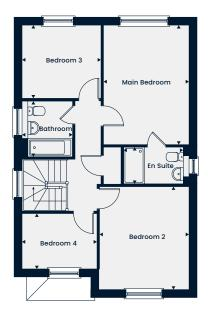


Ground Floor

The Chiddingstone

Kitchen/Dining/Family Area Living Room Utility

6.31m x 4.60m | 20'8" x 15'1" 5.27m x 3.38m | 17'3" x 11'1" 1.93m x 1.61m | 6'4" x 5'3"



First Floor

 Main Bedroom
 4.52m x 3.23m | 14'10" x 10'7"

 En Suite
 2.47m x 1.40m | 8'1" x 4'7"

 Bedroom 2
 3.89m x 3.38m | 12'9" x 11'1"

 Bedroom 3
 2.98m x 2.73m | 9'9" x 8'11"

 Bedroom 4
 2.83m x 2.08m | 9'3" x 6'10"

 Bathroom
 2.12m x 1.90m | 6'11" x 6'3"

WC – Cloakroom



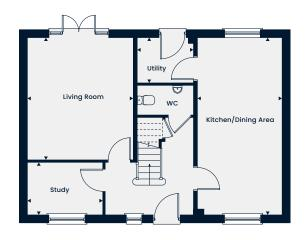


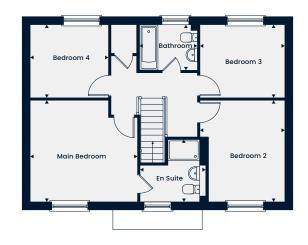




The Cliveden

A generous four bedroom home with a spacious kitchen/dining area and a separate living room with double doors leading out to the garden. A utility and study complete the ground floor. Upstairs, the main bedroom features an en suite, three further bedrooms and a family bathroom.





Ground Floor

Kitchen/Dining Area Living Room Study Utility 6.64m x 3.17m | 21'9" x 10'5" 4.59m x 3.97m | 15'0" x 13'0" 2.82m x 1.96m | 9'3" x 6'5" 2.12m x 1.68m | 6'11" x 5'6"

First Floor

 Main Bedroom
 4.03m x 3.81m | 13'2" x 12'6"

 En Suite
 2.48m x 2.33m | 8'1" x 7'8"

 Bedroom 2
 3.81m x 3.18m | 12'6" x 10'5"

 Bedroom 3
 3.18m x 2.74m | 10'5" x 9'0"

 Bedroom 4
 2.93m x 2.74m | 9'7" x 9'0"

 Bathroom
 2.19m x 1.70m | 7'2" x 5'7"











The Willington

A lovely four bedroom home featuring a living room and an open-plan kitchen/dining/family area with a bi-fold door leading out to the garden. The ground floor is complete with a separate utility room, cloakroom, storage cupboard and spacious study. Upstairs, both the main bedroom and bedroom 2 benefit from an en suite, while two further bedrooms and a family bathroom complete the first floor.



Ground Floor

Kitchen/Dining/Family Area Living Room Study Utility

9.68m x 3.18m | 31'9" x 10'5" 5.45m x 4.28m | 17'10" x 14'0" 3.14m x 2.18m | 10'3" x 7'1" 1.76m x 1.71m | 5'9" x 5'7"



Main Bedroom	5.58m x 4.28m 18'3" x 14'0"
En Suite 1	2.43m x 1.93m 7'11" x 6'4"
Bedroom 2	4.12m x 3.16m 13'6" x 10'4"
En Suite 2	2.49m x 1.99m 8'2" x 6'6"
Bedroom 3	3.50m x 3.11m 11'5" x 10'2"
Bedroom 4	3.26m x 3.11m 10'8" x 10'2"
Bathroom	2.73m x 2.01m 8'11" x 6'7"









The Blakeney

A stunning five bedroom home featuring a spacious kitchen/breakfast area with utility room and bi-fold door leading to the garden. A separate living room with double doors provides additional access to the garden. The dining room and study complete the ground floor. The first floor offers five bedrooms and a family bathroom, with en suites to the main bedroom and second bedroom. The main bedroom also boasts a private balcony.



Ground Floor

Kitchen/Breakfast Area	5.92m x 3.83m 19'5" x 12'7"
Living Room	5.63m x 3.68m 18'5" x 12'1"
Dining Room	3.68m x 3.68m 12'1" x 12'1"
Study	3.68m x 1.86m 12'1" x 6'1"
Utility	1.96m x 1.77m 6'5" x 5'10"



Main Bedroom	5.98m x 3.83m 19'7" x 12'7"
En Suite 1	2.28m x 1.70m 7'5" x 5'7"
Bedroom 2	3.46m x 3.43m 11'4" x 11'3"
En Suite 2	2.06m x 1.61m 6'9" x 5'3"
Bedroom 3	3.46m x 3.18m 11'4" x 10'5"
Bedroom 4	3.68m x 2.36m 12'1" x 7'9"
Bedroom 5	3.46m x 2.11m 11'4" x 6'11"
Bathroom	2.28m x 2.06m 7'5" x 6'9"





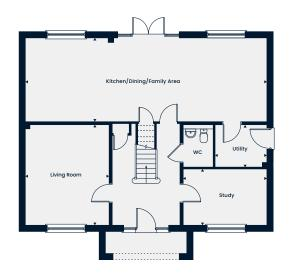






A stunning five bedroom family home offering a large kitchen/dining/family area with double doors to the garden.

A separate living room, utility room and a study complete the ground floor. Upstairs, the main bedroom and bedroom 2 both benefit from an en suite, while three further bedrooms and a family bathroom complete the first floor.



Ground Floor

The Brockhampton

Kitchen/Dining/Family Area	11.48m x 3.97m 37'8" x 13'0
Living Room	4.77m x 3.97m 15'8" x 13'0
Study	3.97m x 2.66m 13'0" x 8'8"
Utility	2.44m x 2.02m 8'0" x 6'7"



Main Bedroom	4.54m x 4.01m 14'10" x 13'2"
En Suite 1	3.02m x 2.18m 9'11" x 7'1"
Bedroom 2	4.54m x 4.01m 14'10" x 13'2"
En Suite 2	3.02m x 1.40m 9'11" x 4'7"
Bedroom 3	3.83m x 3.38m 12'6" x 11'1"
Bedroom 4	3.73m x 3.29m 12'3" x 10'9"
Bedroom 5	3.73m x 3.30m 12'3" x 10'10"
Bathroom	2.89m x 2.19m 9'5" x 7'2"



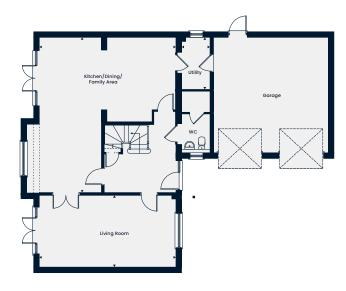








A beautiful five bedroom home featuring a spacious kitchen featuring a utility room and dining/family area with a bi-fold door leading into the garden. A separate living room with double doors provides additional access to the garden. Upstairs, the main bedroom and bedroom 2 both feature an en suite, while three further bedrooms and a study complete the first floor. This home benefits from a double garage.

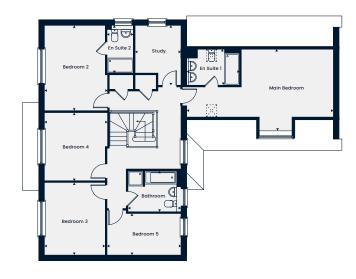


Ground Floor

The Sheringham

Kitchen/Dining/Family Area Living Room Utility

8.22m x 7.21m | 26'11" x 23'7" 7.21m x 3.78m | 23'7" x 12'4" 2.74m x 1.48m | 8'11" x 4'10"



Main Bedroom	7.74m x 3.61m 25'4" x 11'10"
En Suite 1	2.88m x 1.92m 9'5" x 6'3"
Bedroom 2	4.50m x 3.33m 14'9" x 10'11"
En Suite 2	2.51m x 1.40m 8'2" x 4'7"
Bedroom 3	3.83m x 3.21m 12'6" x 10'6"
Bedroom 4	3.62m x 3.33m 11'10" x 10'11"
Bedroom 5	3.90m x 2.18m 12'9" x 7'1"
Study	3.15m x 2.41m 10'4" x 7'10"
Bathroom	2.79m x 2.17m 9'1" x 7'1"









This computer generated image is for illustrative purposes only. Images may include optional upgrades at additional cost. Its purpose is to give a feel for the development, not an accurate description of each property. External materials, finishes, landscaping and the position of garages (where provided), may vary throughout the development. Properties may also be built handed (mirror image). Please ask for further details.



The Scotswood

A lovely three bedroom home featuring a spacious kitchen/dining area with double doors leading into the garden, a utility and separate living room to the ground floor.

Upstairs, the main bedroom with an en suite can be found alongside two further bedrooms and a family bathroom.





Ground Floor

Kitchen/Dining Area Living Room Utility 2.76m x 5.58m | 9'1" x 18'3" 3.10m x 5.58m | 10'2" x 18'3" 2.00m x 1.86m | 6'7" x 6'1"

First Floor

 Main Bedroom
 3.10 x 3.39m | 10'2" x 11'1"

 Bedroom 2
 3.86m x 3.27m | 12'8" x 10'8"

 Bedroom 3
 2.77m x 2.26m | 9'1" x 7'5"

 Bathroom
 2.01m x 2.10m | 6'7" x 6'10"

 En Suite
 2.00m x 2.14m | 6'7" x 7'0"





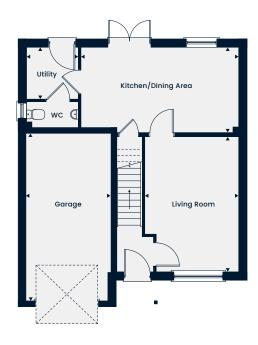






A modern four bedroom home featuring an integral garage. The ground floor comprises a spacious kitchen/dining area with a utility room and a separate living room.

The first floor offers a family bathroom, three good-sized bedrooms and the main bedroom with an en suite.



Ground Floor

Garage Kitchen/Dining Area Living Room Utility 3.04m x 6.00m | 9'11" x 19'8" 5.66m x 3.06m | 18'7" x 10'0" 3.36m x 4.85m | 11'0" x 15'11" 1.86m x 1.86m | 6'1" x 6'1"



First Floor

 Main Bedroom
 4.15m x 3.38m | 13'7" x 11'1"

 Bedroom 2
 3.36m x 3.36m | 11'0" x 11'0"

 Bedroom 3
 3.86m x 2.36m | 12'8" x 7'9"

 Bedroom 4
 3.65m x 2.36m | 11'11" x 7'9"

 Bathroom
 1.90m x 2.14m | 6'3" x 7'0"

 En Suite
 1.56m x 2.12m | 5'1" x 6'11"

WC – Cloakroom

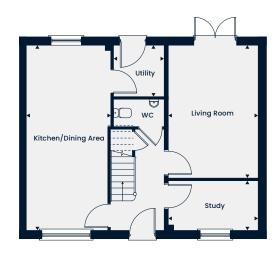








A spacious four bedroom home which benefits from a study, utility, open-plan kitchen/dining area and a separate living room with a double doors leading out to the garden. Upstairs, there is the main bedroom with an en suite, three further bedrooms and a family bathroom.





Ground Floor

Kitchen/Dining Area Living Room Study Utility 3.06m x 6.7lm | 10'0" x 22'0" 3.25m x 4.82m | 10'8" x 15'9" 3.25m x 1.80m | 10'8" x 5'11" 1.84m x 1.86m | 6'0" x 6'1"

First Floor

 Main Bedroom
 3.27m x 3.68m | 10'9" x 12'1"

 Bedroom 2
 2.94m x 3.46m | 9'7" x 11'4"

 Bedroom 3
 3.27m x 2.93m | 10'9" x 9'7"

 Bedroom 4
 2.76m x 3.16m | 9'1" x 10'4"

 Bathroom
 2.17m x 1.90m | 7'1" x 6'3"

 En Suite
 1.98m x 1.88m | 6'6" x 6'2"

WC – Cloakroom



Customer Commitment

Our aim is to do our best to take care of everything.

From carefully choosing the ideal location for our new community to designing and building homes that fit perfectly into the natural environment.

We'll make sure you have all the information you need every step of the way, whether that's letting you know what's happening with your sale or introducing you to every detail of your new home – we know homebuilding doesn't stop once you've moved in.

We pride ourselves on being there for our customers throughout the buying and selling process – and beyond.

Helping build homes and communities we can all be proud of, for many years to come.







Tilia Homes in their efforts to improve designs reserve the right to alter site plans, floorplans, elevations and specifications without notice. All lifestyle and location imagery used within this brochure is indicative only. Maps shown are not to scale. Times, distances and directions are approximate only and are taken from google.co.uk/maps and nationalrail.co.uk. Information is correct at the time of going to print. Please see the development page on our website for further details. For terms and conditions on our schemes and incentives including Part Exchange or Smooth Move, go to tiliahomes.co.uk. Please speak to your Sales Executive for further details. March 2023.

Teign View Kingsteignton Devon TQ12 3BA

Find us using what3words ///sprouted.doped.crucially

01626 223964 TeignView.Sales@tiliahomes.co.uk tiliahomes.co.uk





