LANDIMORE PARK

HARDINGSTONE

A STUNNING COLLECTION OF 2, 3, 4 & 5 BEDROOM HOMES



Welcome to Landimore Park

This beautiful collection of two, three, four and five bedroom homes in Hardingstone, on the outskirts of Northampton, offers the perfect base for modern family life. Sympathetically designed to complement the local vernacular and set around attractively landscaped open space, these homes have been built with contemporary style and connectivity in mind, and form the beginning of a desirable new community.



Education

Landimore Park is situated within minutes of a fantastic selection of local schools that cater for primary, secondary and sixth form students.

Preston Hedge's Primary School

This large two-form entry primary school is located less than a mile away. It operates with a philosophy of 'fun, creativity and achievement' and has been rated 'Outstanding' by Ofsted.

Caroline Chisholm School

Positioned within a mile of Landimore Park, this popular primary, secondary and sixth form strives to make learning enjoyable for all students, from reception through to A-Level.

Northampton College

Offering a wide range of courses and set within state-of-the-art facilities, Northampton College prides itself on being one of the leading colleges in the country.





Connections

Good transport links to nearby towns, cities and further afield.



8

Northampton Town Centre

3 miles

Destinations by car

Milton Keynes

15.2 miles

46

Royal Leamington Spa

37.2 miles



Destinations by train Northampton Station 2

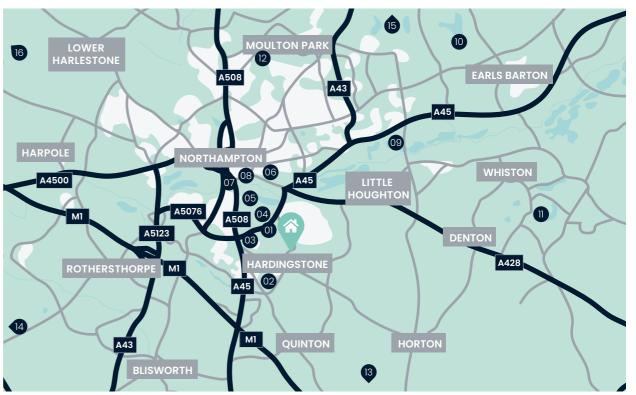
Rugby

55_{min}

London Euston

104

Birmingham



Your nearest transport links



Northampton Station



M1



Luton Airport

Up to 2 Miles

- 01. Hardingstone Pocket Park
- 02. Wootton
 Community and
 Sports Centre
- 03. Waitrose Supermarket
- 04. Delapré Golf Centre

Up to 5 Miles

- 05. Delapré Abbey
- 06. Northampton General Hospital
- 07. Cultural Quarter
- 08. St Giles' Street

Up to 10 Miles

- 09. Billing Aquadrome
- 10. Sywell Country Park
- 11. Castle Ashby Gardens
- 12. University of Northampton

Up to 25 Miles

- 13. Milton Keynes
- 14. National Trust Canons Ashby
- 15. Kettering
- 16. Rugby



The benefits of buying new

All our homes also come with a '2-year Tilia Homes Customer Care Warranty' and a further '8-year NHBC Warranty' for added peace of mind.



Energy-Efficient

new homes are built to the latest specifications and standards meaning a more energy-efficient home.



No Chain

you are not buying into a chain. This means a faster, easier buying process without the hassle.



Great Schemes

benefit from schemes only available when buying a new build, such as our Part Exchange and Smooth Move schemes.



Personalise your home

you can make changes to your home by choosing from our extensive list of finishing touches subject to build stage.



Low Maintenance

with the latest regulations and specifications it's unlikely you'll need to worry about repairs for a while. New homes also include a 10-year NHBC warranty to cover structural defects.



It's Brand New

be the first to live in the property. It's brand new – and all yours!

Moving Schemes

Tilia Homes likes to make sure that you can move into your new dream home, whatever your situation. We can help you overcome almost any obstacle that you face as a new homebuyer.



If you want to ensure a smooth and easy move to your new home by Tilia Homes, you may wish to consider our Part Exchange scheme.



Smooth Move

We'll do all we can to ensure that your existing home is sold quickly, at the best possible price – and we'll pay the estate agent's fees.



Customer Commitment

Our aim is to do our best to take care of everything.

From carefully choosing the ideal location for our new community to designing and building homes that fit perfectly into the natural environment.

We'll make sure you have all the information you need every step of the way, whether that's letting you know what's happening with your sale or introducing you to every detail of your new home – we know homebuilding doesn't stop once you've moved in.

We pride ourselves on being there for our customers throughout the buying and selling process – and beyond.

Helping build homes and communities we can all be proud of, for many years to come.

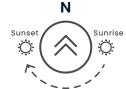






Tilia Homes in their efforts to improve designs reserve the right to alter site plans, floorplans, elevations and specifications without notice. All lifestyle and location imagery used within this brochure is indicative only. Maps shown are not to scale. Times, distances and directions are approximate only and are taken from google.co.uk/maps and nationalrail.co.uk. Information is correct at the time of going to print. Please see the development page on our website for further details. For terms and conditions on our schemes and incentives including Part Exchange or Smooth Move, go to tiliahomes.co.uk. Please speak to your Sales Executive for further details.











The Buxton

A lovely two bedroom bungalow featuring a living room with double doors to the garden and a separate kitchen/dining area. The main bedroom, second bedroom, bathroom and cupboard complete this home.



Ground Floor

 Kitchen/Dining Area
 4.26m x 2.66m | 14'0" x 8'9"

 Living Room
 4.15m x 3.86m | 13'8" x 12'8"

 Main Bedroom
 4.75m x 2.75m | 15'7" x 9'0"

 Bedroom 2
 3.31m x 2.43m | 10'11" x 8'0"

 Bathroom
 2.43m x 2.15m | 8'0" x 7'1"









The Dalton V1

A charming two bedroom home with a kitchen/dining area and a spacious living area. Double doors lead to the rear garden.

Upstairs, two good sized bedrooms are found and a family bathroom, the main bedroom benefits from an en suite.





Ground Floor

Kitchen/Dining Area[†] 3.83m x 2.46m | 12'7" x 8'1" Living Room 4.57m x 2.90m | 15'0" x 9'6"

First Floor

 Main Bedroom
 3.67m x 2.86m | 12'1" x 9'5"

 En Suite
 1.69m x 1.62m | 5'7" x 5'4"

 Bedroom 2
 3.06m x 2.42m | 10'0" x 7'11"

 Bathroom
 2.06m x 1.90m | 6'9" x 6'3"







The Dalton V2

A charming two bedroom home with a kitchen/dining area and a spacious living area. Double doors lead to the rear garden.

Upstairs, two good sized bedrooms are found and a family bathroom, the main bedroom benefits from an en suite.





Ground Floor

 Kitchen/Dining Area
 4.52m x 2.05m | 14'10" x 8'2"

 Living Room
 4.57m x 2.90m | 15'0" x 9'6"

First Floor

 Main Bedroom
 3.67m x 2.86m | 12'1" x 9'5"

 En Suite
 1.69m x 1.62m | 5'7" x 5'4"

 Bedroom 2
 3.06m x 2.42m | 10'0" x 7'11"

 Bathroom
 2.06m x 1.90m | 6'9" x 6'3"









A delightful two bedroom home featuring a living room with a bay window allowing for plenty of natural light and a separate kitchen/dining area with double doors leading out to the garden. Upstairs you'll find the main bedroom boasting an en suite, a further bedroom, and a family bathroom.

2 Bedroom Home



Ground Floor

Kitchen/Dining Area Living Room

4.40m x 4.12m | 14'5" x 13'6" 4.01m x 3.11m | 13'2" x 10'2"



First Floor

 Main Bedroom
 4.12m x 3.84m | 13'6" x 12'7"

 En Suite
 2.21m x 1.25m | 7'3" x 4'1"

 Bedroom 2
 4.12m x 2.56m | 13'6" x 8'5"

 Bathroom
 2.15m x 1.92m | 7'1" x 6'4"





2 Bedroom Home







A delightful two bedroom double fronted home with a spacious living room on one side and a kitchen/dining area with double doors to the garden on the other.

Upstairs, there are two bedrooms with dual aspect windows and a family bathroom.





Ground Floor

Kitchen/Dining Area 4.06m x 2.94m | 13'4" x 9'8" Living Room 4.06m x 2.94m | 13'4" x 9'8"

First Floor

Main Bedroom 4.06m x 2.94m | 13'4" x 9'8" Bedroom 2 4.06m x 2.94m | 13'4" x 9'8"

WC – Cloakroom







This computer generated image is for illustrative purposes only. Images may include optional upgrades at additional cost. Its purpose is to give a feel for the development, not an accurate description of each property. External materials, finishes, landscaping and the position of garages (where provided), may vary throughout the development. Properties may also be built handed (mirror image). Please ask for further details.



The Alderley V1 is a lovely three bedroom home. The ground floor features a living room and a spacious kitchen/dining area with a bay window. A cloakroom and handy storage cupboard complete the ground floor. Upstairs, there is the main bedroom featuring an en suite, two further bedrooms and a family bathroom.



Ground Floor

Kitchen/Dining Area 3.43m x 3.14m | 11'3" x 10'4" Living Room 4.79m x 3.41m | 15'9" x 11'2"



First Floor

 Main Bedroom
 3.74m x 3.52m | 12'3" x 11'7"

 En Suite
 1.67m x 1.60m | 5'6" x 5'3"

 Bedroom 2
 3.26m x 2.63m | 10'8" x 8'8"

 Bedroom 3
 2.52m x 2.21m | 8'3" x 7'3"

 Bathroom
 2.07m x 1.89m | 6'9" x 6'3"







The Bembridge VI is a delightful three bedroom home featuring a spacious living room, with double doors leading out to the garden, and a large open-plan kitchen/dining area. Upstairs there is the main bedroom with an en suite, two further good-sized bedrooms and a family bathroom.



The Bembridge V1

Ground Floor

Kitchen/Dining Area 5.22m x 2.66m | 17'2" x 8'9" Living Room 4.79m x 3.39m | 15'9" x 11'2"



First Floor

 Main Bedroom
 3.50m x 3.27m | 11'6" x 10'9"

 En Suite
 2.64m x 1.20m | 8'8" x 3'11"

 Bedroom 2
 3.54m x 2.58m | 11'8" x 8'6"

 Bedroom 3
 2.76m x 2.12m | 9'1" x 6'11"

 Bathroom
 2.58m x 2.34m | 8'7" x 7'8"







A delightful three bedroom home featuring a living room with a bay window allowing for plenty of natural light, and a separate kitchen/dining area with double doors leading out to the garden. Upstairs you'll find the main bedroom boasting an en suite, two further bedrooms and a family bathroom.





Ground Floor

The Derwent V1

Kitchen/Dining Area 5.02m x 2.86m | 16'5" x 9'4" Living Room 5.02m x 3.05m | 16'5" x 10'3"

First Floor

 Main Bedroom
 3.73m x 3.05m | 12'2" x 9'11"

 En Suite
 3.05m x 1.38m | 9'11" x 4'6"

 Bedroom 2
 2.94m x 2.92m | 9'6" x 9'5"

 Bedroom 3
 2.86m x 1.98m | 9'4" x 6'6"

 Bathroom
 2.44m x 2.12m | 7'11" x 6'11"

B - Boiler WC - Cloakroom









A modern three bedroom, three storey home with a spacious living room leading through to the kitchen/dining area on the ground floor. The first floor offers two good-sized bedrooms and a family bathroom. The top floor boasts an expansive main bedroom with an en suite.

3 Bedroom Home



Ground Floor

Kitchen/Dining Area 4.12m x 3.46m | 13'6" x 11'4" Living Room 4.83m x 3.11m | 15'10" x 10'2"



First Floor

Bedroom 2 4.12m x 2.66m | 13'6" x 8'9" Bedroom 3 3.33m x 2.01m | 10'11" x 6'7" Bathroom 2.22m x 2.01m | 7'3" x 6'7"



Second Floor

Main Bedroom 6.82m x 4.12m | 22'3" x 13'7" En Suite 2.17m x 1.57m | 7'1" x 5'2"











A modern three bedroom home with a spacious living room and a large open-plan kitchen/dining area, both rooms include double doors leading out to the garden.

Upstairs, the main bedroom benefits from an en suite, two further bedrooms and a family bathroom.

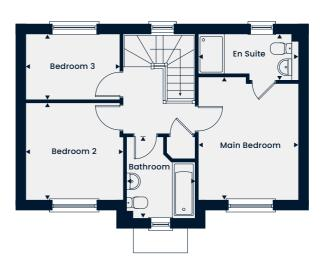


■

Kitchen/Dining Area 4 Living Room 4

Ground Floor

4.99m x 2.79m | 16'4" x 9'2" 4.99m x 3.02m | 16'4" x 9'11"



First Floor

Main Bedroom	3.69m x 3.02m 12'1" x 9'11"
En Suite	3.02m x 1.36m 9'11" x 4'6"
Bedroom 2	2.91m x 2.91m 9'7" x 9'7"
Bedroom 3	2.80m x 1.95m 9'2" x 6'5"
Bathroom	2.43m x 2.05m 8'0" x 6'9"







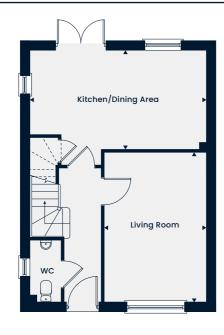




A spacious three bedroom home featuring a living room and an open-plan kitchen/dining area with double doors leading out to the garden.

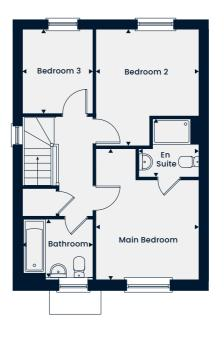
Upstairs, there is the main bedroom with an en suite, two further bedrooms and a family bathroom.

3 Bedroom Home



Ground Floor

Kitchen/Dining Area 5.47m x 3.06m | 17'9" x 10'0" Living Room 4.65m x 3.17m | 15'2" x 10'4"



First Floor

 Main Bedroom
 4.10m x 3.19m | 13'4" x 10'4"

 En Suite
 1.84m x 1.80m | 6'0" x 5'9"

 Bedroom 2
 3.61m x 3.19m | 11'8" x 10'4"

 Bedroom 3
 2.59m x 2.15m | 8'4" x 7'0"

 Bathroom
 2.15m x 1.88m | 7'0" x 6'1"



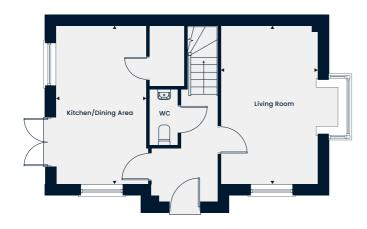


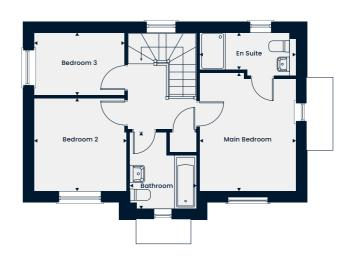






A delightful three bedroom home featuring a living room with a bay window allowing for plenty of natural light, and a separate kitchen/dining area with double doors leading out to the garden. Upstairs you'll find the main bedroom boasting an en suite, two further bedrooms and a family bathroom.





Ground Floor

The Derwent V2

Kitchen/Dining Area 5.02m x 2.86m | 16'5" x 9'4" Living Room 5.02m x 3.05m | 16'5" x 10'3"

First Floor

 Main Bedroom
 3.73m x 3.05m | 12'2" x 9'11"

 En Suite
 3.05m x 1.38m | 9'11" x 4'6"

 Bedroom 2
 2.94m x 2.92m | 9'6" x 9'5"

 Bedroom 3
 2.86m x 1.98m | 9'4" x 6'6"

 Bathroom
 2.44m x 2.12m | 7'11" x 6'11"





This computer generated image is for illustrative purposes only. Images may include optional upgrades at additional cost. Its purpose is to give a feel for the development, not an accurate description of each property. External materials, finishes, landscaping and the position of garages (where provided), may vary throughout the development. Properties may also be built handed (mirror image). Please ask for further details.



The Melford V1

A well-proportioned three bedroom home featuring a spacious kitchen/dining area with double doors leading out to the garden. The ground floor is complete with a generous-sized living room. Upstairs, is the main bedroom featuring an en suite, two further bedrooms and a family bathroom.



Ground Floor

Kitchen/Dining Area 5.34m x 3.03m | 17'5" x 9'9" Living Room 5.22m x 3.08m | 17'1" x 10'1"



First Floor

 Main Bedroom
 4.32m x 3.22m | 141" x 10'5"

 En Suite
 3.22m x 1.38m | 10'5" x 4'4"

 Bedroom 2
 3.13m x 3.03m | 10'2" x 9'9"

 Bedroom 3
 2.56m x 2.28m | 8'3" x 7'4"

 Bathroom
 2.08m x 1.87m | 6'4" x 6'1"



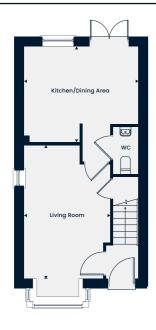








A modern three bedroom, three-storey home with a spacious living room leading through to the kitchen/dining area on the ground floor. The first floor offers two good-sized bedrooms and a family bathroom. The top floor boasts an expansive main bedroom with an en suite.



The Morden V2

Ground Floor

Kitchen/Dining Area 4.12m x 3.46m | 13'6" x 11'4" Living Room 4.83m x 3.11m | 15'10" x 10'2"



First Floor

Bedroom 2 4.12m x 2.66m | 13'6" x 8'9" Bedroom 3 3.33m x 2.01m | 10'11" x 6'7" Bathroom 2.22m x 2.01m | 7'3" x 6'7"



Second Floor

Main Bedroom 6.82m x 4.12m | 22'3" x 13'7" En Suite 2.17m x 1.57m | 7'1" x 5'2"





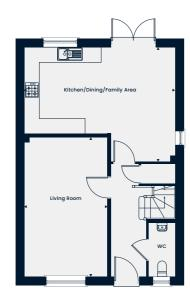






A charming four bedroom home featuring a spacious kitchen/dining/family area and a separate living room on the ground floor.

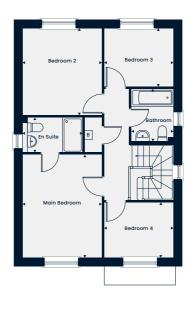
The first floor comprises the main bedroom with an en suite, three further good-sized bedrooms and a family bathroom.



The Arlington V1

Ground Floor

Kitchen/Dining/Family Area Living Room 6.03m x 4.58m | 19'9" x 15'3" 5.58m x 3.32m | 18'3" x 10'1"



First Floor

 Main Bedroom
 4.11m x 3.18m | 13'6" x 10'5"

 En Suite
 2.41m x 1.39m | 7'10" x 4'6"

 Bedroom 2
 3.48m x 3.18m | 11'5" x 10'5"

 Bedroom 3
 2.76m x 2.33m | 9'0" x 7'7"

 Bedroom 4
 2.76m x 2.21m | 9'1" x 7'3"

 Bathroom
 2.09m x 1.67m | 6'10" x 5'5"

B - Boiler WC - Cloakroom



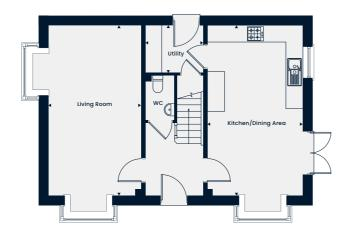


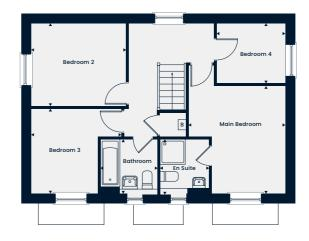




A delightful four bedroom home featuring bay windows allowing for plenty of natural light throughout the ground floor. A spacious kitchen/dining area, a separate living room and a utility complete downstairs. On the first floor the main bedroom boasting an en suite, three further bedrooms and a family bathroom can be found.

4 Bedroom Home





Ground Floor

Kitchen/Dining Area 6.15m x 3.45m | 20'2" x 11'4" Living Room 6.15m x 3.35m | 20'2" x 11'0" Utility 2.09m x 1.71m | 6'10" x 5'8"

First Floor

 Main Bedroom
 3.90m x 3.51m | 12'9" x 11'6"

 En Suite
 1.96m x 1.79m | 6'5" x 5'11"

 Bedroom 2
 3.43m x 2.98m | 11'3" x 9'10"

 Bedroom 3
 3.43m x 3.07m | 11'3" x 10'1"

 Bedroom 4
 2.48m x 2.16m | 8'2" x 7'1"

 Bathroom
 2.06m x 1.96m | 6'9" x 6'5"

B - Boiler WC - Cloakroom







This computer generated image is for illustrative purposes only. Images may include optional upgrades at additional cost. Its purpose is to give a feel for the development, not an accurate description of each property. External materials, finishes, landscaping and the position of garages (where provided), may vary throughout the development. Properties may also be built handed (mirror image). Please ask for further details.



A charming four bedroom home featuring a spacious kitchen/dining/family area and a separate living room on the ground floor.

The first floor comprises the main bedroom with an en suite, three further good-sized bedrooms and a family bathroom.





Ground Floor

Kitchen/Dining/Family Area Living Room 6.03m x 4.58m | 19'9" x 15'3" 5.58m x 3.32m | 18'3" x 10'1"

First Floor

 Main Bedroom
 4.11m x 3.18m | 13'6" x 10'5"

 En Suite
 2.41m x 1.39m | 7'10" x 4'6"

 Bedroom 2
 3.48m x 3.18m | 11'5" x 10'5"

 Bedroom 3
 2.76m x 2.33m | 9'0" x 7'7"

 Bedroom 4
 2.76m x 2.21m | 9'1" x 7'3"

 Bathroom
 2.09m x 1.67m | 6'10" x 5'5"





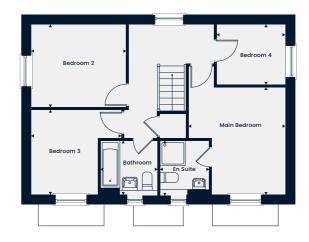






A delightful four bedroom home featuring bay windows allowing for plenty of natural light throughout the ground floor. A spacious kitchen/dining area, a separate living room and a utility complete downstairs. On the first floor the main bedroom boasting an en suite, three further bedrooms and a family bathroom can be found.





Ground Floor

The Ashleworth V2

 Kitchen/Dining Area
 6.15m x 3.45m | 20'2" x 11'4"

 Living Room
 6.15m x 3.35m | 20'2" x 11'0"

 Utility
 2.09m x 1.71m | 6'10" x 5'8"

First Floor

 Main Bedroom
 3.90m x 3.51m | 12'9" x 11'6"

 En Suite
 1.96m x 1.79m | 6'5" x 5'11"

 Bedroom 2
 3.43m x 2.98m | 11'3" x 9'10"

 Bedroom 3
 3.43m x 3.07m | 11'3" x 10'1"

 Bedroom 4
 2.48m x 2.16m | 8'2" x 7'1"

 Bathroom
 2.06m x 1.96m | 6'9" x 6'5"





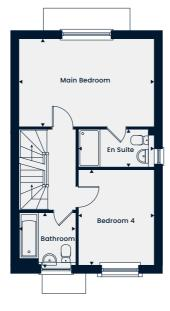


A modern four bedroom three-storey home. The ground floor comprises a kitchen/dining area and a separate living room with double doors leading into the garden. The first floor offers the main bedroom with an en suite alongside bedroom 4 and a family bathroom. Bedrooms 2 and 3 are found on the top floor, complete with a Jack and Jill bathroom.



Ground Floor

Kitchen/Dining Area 4.97m x 2.64m | 16'3" x 8'6" Living Room 4.90m x 3.19m | 16'0" x 10'4"



First Floor

Main Bedroom
4.90m x 3.19m | 16'0" x 10'4"
En Suite
2.74m x 1.38m | 8'9" x 4'5"
Bedroom 4
3.47m x 2.74m | 11'3" x 8'9"
Bathroom
2.04m x 1.88m | 6'6" x 6'1"



Second Floor

Bedroom 2 4.90m x 3.19m | 16'0" x 10'4" Bedroom 3 4.90m x 3.34m | 16'0" x 10'9" Jack & Jill Bathroom 2.64m x 1.50m | 8'6" x 4'9"



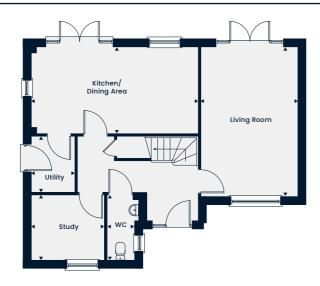








A spacious four bedroom home which benefits from a study and utility. Downstairs is complete with a living room and open-plan kitchen/dining area, both complemented with double doors leading out to the garden. Upstairs, there is the main bedroom, three further bedrooms and a family bathroom. The main bedroom benefits from an en suite.





Ground Floor

 Kitchen/Dining Area
 6.14m x 3.14m | 20'1" x 10'3"

 Living Room
 5.47m x 3.56m | 17'6" x 11'6"

 Study
 2.69m x 2.37m | 8'8" x 7'7"

First Floor

 Main Bedroom
 4.34m x 3.19m | 14'2" x 10'4"

 Bedroom 2
 3.89m x 3.19m | 12'7" x 10'4"

 Bedroom 3
 3.78m x 2.25m | 12'4" x 7'3"

 Bedroom 4
 2.59m x 2.16m | 8'4" x 7'0"

 En Suite
 2.42m x 1.38m | 7'9" x 4'5"

 Bathroom
 2.92m x 1.88m | 9'5" x 6'1"

WC - Cloakroom



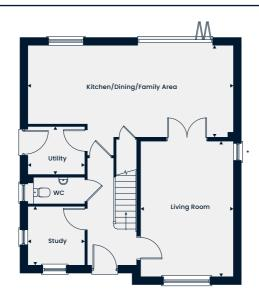




This computer generated image is for illustrative purposes only. Images may include optional upgrades at additional cost. Its purpose is to give a feel for the development, not an accurate description of each property. External materials, finishes, landscaping and the position of garages (where provided), may vary throughout the development. Properties may also be built handed (mirror image). Please ask for further details.



A spacious four bedroom home which benefits from a study, utility, living room and a separate open-plan kitchen/dining/family area, with a bi-fold door leading out to the garden. Upstairs, there is the main bedroom, three further bedrooms and a family bathroom. The main bedroom benefits from an en suite.





Ground Floor

Kitchen/Dining/Family Area Living Room Study Utility 7.94m x 3.54m | 26'0" x 11'6" 5.25m x 3.55m | 17'2" x 11'6" 2.24m x 2.19m | 7'3" x 7'1" 2.19m x 1.82m | 7'1" x 5'9"

First Floor

Main Bedroom	4.31m x 3.59m 14'1" x 11'7"
En Suite	2.51m x 1.39m 8'2" x 4'5"
Bedroom 2	4.22m x 3.33m 13'8" x 10'9"
Bedroom 3	3.60m x 3.02m 11'8"x 9'9"
Bedroom 4	4.23m x 2.76m 13'8" x 9'0"
Bathroom	2.24m x 2.04m 7'3" x 6'6"





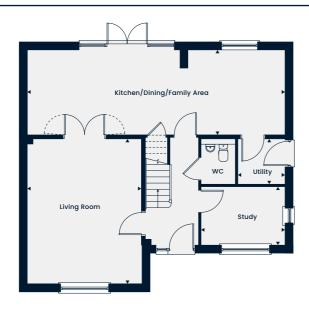






A lovely four bedroom home featuring a living room and an open-plan kitchen/dining/family area with double doors leading out to the garden. The ground floor is complete with a separate utility room, cloakroom, storage cupboard and spacious study. Upstairs, both the main bedroom and bedroom 2 benefit from an en suite, while two further bedrooms and a family bathroom complete the first floor.

4 Bedroom Home





Ground Floor

Kitchen/Dining/Family Area Living Room Study Utility 9.63m x 3.15m | 31'5" x 10'3" 5.42m x 4.23m | 17'7" x 10'3" 3.10m x 2.14m | 10'1" x 7'0" 1.72m x 1.70m | 5'6" x 5'5"

First Floor

Main Bedroom	5.54m x 4.23m 18'1" x 13'8"
En Suite 1	2.39m x 1.90m 7'8" x 6'2"
Bedroom 2	4.08m x 3.12m 13'3" x 10'2"
En Suite 2	2.45m x 2.00m 8'0" x 6'5"
Bedroom 3	3.47m x 3.07m 11'3" x 10'0"
Bedroom 4	3.22m x 3.07m 10'5" x 10'0"
Bathroom	2.70m x 1.97m 8'8" x 6'4"











A spacious five bedroom home with an open-plan kitchen/dining/family area and a living room with double doors leading out to the garden. The living room has access to the hall leading to the study and the ground floor is complete with a utility. On the first floor, the main bedroom and second bedroom boast an en suite, three further bedrooms and a family bathroom can be found.

5 Bedroom Home



Ground Floor

Kitchen/Dining/Family Area	7.40m x 3.94m 24'3" x 12'11"
Living Room	5.80m x 3.64m 19'0" x 11'11"
Utility	1.99m x 1.70m 6'6" x 5'7"
Study	3.33m x 2.27m 10'11" x 7'5"



First Floor

Main Bedroom	5.80m x 3.34m 19'0" x 10'11"
En Suite 1	2.04m x 1.68m 6'8" x 5'6"
Bedroom 2	3.39m x 3.09m 11'1" x 10'2"
En Suite 2	2.04m x 1.58m 6'8" x 5'2"
Bedroom 3	3.59m x 2.60m 11'9" x 8'6"
Bedroom 4	3.33m x 2.27m 10'11 x 7'5"
Bedroom 5	2.84m x 2.60m 9'4" x 8'6"
Bathroom	2.24m x 2.04m 7'4" x 6'8"







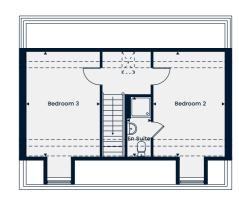




A spacious five bedroom, three-storey home with an open-plan kitchen/dining area and a living room with double doors leading out to the garden. The living room has access to the study/hall and the ground floor is complete with a utility. On the first floor, the main bedroom boasts an en suite, two further bedrooms and a family bathroom. On the top floor, there are two good-sized bedrooms, with the second bedroom featuring an en suite.







Ground Floor

Kitchen/Dining Area
7.04m X 3.24m | 23'1" x 10'8"
Living Room
5.04m X 3.24m | 16'6" x 10'8"
Study/Hall
5.33m x 4.20m x 1.88m | 17'6" x 13'9" x 6'2"

First Floor

Main Bedroom
5.04m x 3.24m | 16'6" x 10'8"
Bedroom 4
3.94m x 3.24m | 12'11" x 10'8"
Bedroom 5
2.98m x 2.62m | 9'9" x 8'7"
En Suite
2.34m x 1.88m | 7'8" x 6'2"
Bathroom
3.53m x 1.88m | 11'5" x 6'2"

Second Floor

Bedroom 2 4.69m x 3.13m | 15'5" x 10'3" Bedroom 3 4.69m x 3.24m | 15'5" x 10'8" En Suite 2.64m x 1.12m | 8'8" x 3'8"





Landimore Park Newport Pagnell Road Hardingstone Northamptonshire NN4 6EF

Find us using what3words ///rational.baths.senses

01604 653341 LandimorePark.Sales@tiliahomes.co.uk tiliahomes.co.uk









